

#### **GOVERNMENT OF KARNATAKA**

## **DEPARTMENT OF HEALTH & FAMILY WELFARE**

### COVID-19

## **MEDIA BULLETIN**

### DATE: 21.02.2023

The first case of Corona Virus infection, which has caused a pandemic resulting in catastrophic health implications and human miseries throughout the globe, was detected in state on 08.03.2020. It was a case of international traveler returning to Bengaluru Urban.

A robust surveillance system with elaborate contingency plan is in place for limiting the spread of the disease.

In the fight against COVID-19 pandemic an effective intervention in the form of COVID vaccination has been implemented in Karnataka since January 16<sup>th</sup> 2021 as per Government of India operational guidelines.

The state is addressing the ongoing challenge of COVID 19 through the 5 pillars of Management i.e., "Test- Track- Treat- Vaccinate and Adherence to COVID Appropriate Behaviour".

1	Today's Discharges	26
2	Total Discharges	4032989
3	Today's Tests Conducted	3135
4	Total Tests Conducted	70116592
5	New Cases Reported Today (20.02.2023, 00:00 to 23:59)	28
6	Total Active Cases	172
7	Today's Deaths Reported	0
8	Total Covid Deaths	40268
9	Total Positive Cases	4073471
10	Positivity Rate for the day (20.02.2023, 00:00 to 23:59)	0.89%
11	Weekly Total Positivity Rate <sup>#</sup>	0.94%
12	Case Fatality Rate (CFR) for the day (20.02.2023, 00:00 to 23:59)	0.00
13	Weekly Case Fatality Rate <sup>#</sup>	0.37%

# From 15-02-2023 to 21-02-2023

		CUMUL	ATIVE					
SI. No	Intl Airport		No of passengers	Passenger tested	Result Recived	Positive Reports	Positive (Feb - 2023)	Positive since 2020
1	Bengaluru	29	5549	123	138	1	07	3618
2	Managaluru	5	498	13	0	0	0	678

	Particulars	Cumulative
Α	Total Passengers screened at Air ports	2436817
В	Total Passengers tested at Airports	74698











COVID-19 Vaccination coverage report as on 21.02.2023 (3:30 PM)  Source: CoWIN Portal district wise report							
	Day 766 (till 3:30 PM)	Cumulative (16.01.2021 to 21.02.2023)					
Achievement of HCW 1st dose	О	766653					
Achievement of HCW 2nd dose	0	767122					
Achievement of HCW Precaution Dose	3	545179					
Achievement of FLW 1st dose	0	946409					
Achievement of FLW 2nd dose	1	949616					
Achievement of FLW Precaution Dose	0	610667					
Achievement of 12-14 years 1st dose	2	2325126					
Achievement of 12-14 years 2nd dose	1	2150621					
Achievement of 15-17 years 1st dose	1	2816386					
Achievement of 15-17 years 2nd dose	1	2719789					
Achievement of 18-44 years 1st dose	15	29396345					
Achievement of 18-44 years 2nd dose	17	29575869					
Achievement of 44-59yrs 1st dose	0	11601221					
Achievement of 44-59yrs 2nd dose	3	11776590					
Achievement of above 60 years 1st dose	0	7321549					
Achievement of above 60 years 2nd dose	0	7450836					
Achievement of 18+ years Precaution Dose	66	6712599					
Achievement of 60+ years Precaution Dose	1	3711203					
Achievement of > 45 years 1st dose	0	18922770					
Achievement of > 45 years 2nd dose	3	19227426					
Total 1st dose administered	18	55173689					
Total 2nd dose administered	23	55390443					
Total Precaution Doses administered	70	11579648					
Total Achievement	111	122143780					
Severe AEFIs	0	2					
Serious AEFIs	0	23					

# **LABORATORY DATA**

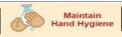
<b>Test done details -20-02-2023</b>							
Date	Rapid Antigen Detection Test	RT PCR & Other methods	Total Test				
Today	2204	931	3135				
Cumulative Total (For 2023 till today)	132260	253784	386044				
Cumulative Total (For 2022)	3165442	9977684	13143126				
Cumulative Total (For year 2021)	6954678	35436679	42391357				
Cumulative Total (for year 2020)	3726803	10469262	14196065				
Cumulative Total (Tilldate)	13979183	56137409	70116592				

	Genome Sequencing COVID -19 Variants identified till date.								
SI.	VoC/VoI	March 2021- Dec-2021		Jan-2022- Dec-2022		Jan-23		Grand Total	
No.		VOC reported	% contribution	VOC reported	% contributio	VOC reported	% contribution	VOC reported	% contribution
1	Alpha	156	3.50%	-	-	-		156	0.80%
2	Beta	8	0.20%	-	-	-		8	0.04%
3	Delta & its Sublineages	4027	90.70%	599	4.02%			4626	23.76%
4	Others (ETA/kappa/ pango)	184	4.10%	961	6.45%	77	53.47%	1222	6.27%
5	Omicron of Which	66	1.50%	13319	89.50%	67	46.52%	13452	69.11%
5a	BA 1.1.529	62	93.90.%	1809	13.58%	2	2.98%	1873	13.92%
5b	BA1	4	6.10%	132	0.99%			136	1.01%
5c	BA2	-		9804	74.53%	5	7.46%	9909	73.66%
5d	BA3	-	-	19	0.14%			19	0.14%
5e	BA4	1	-	102	0.76%	0		102	0.75%
5F	BA5	ı	•	1132	8.49%			1132	8.41%
	(i) XBB			221	1.65%	60	89.55%	221	1.61%
	Total	4441		14879		144		19464	

<sup>\*</sup>Data received from SSU.









## **Programmatic Updates**

## Mental Health Counselling Data (held on 20.02.2023)

No of patients counselled	Cumulative No of patients counselled
01	2807976

1	Karnataka has operationalised State Control Room & District Control Room for real time monitoring, address
	COWIN portal issues, AEFI queries and media scanning.
02	"Corona Watch" Mobile AP-P- can be downloaded from <a href="https://covid19.karnataka.gov.">https://covid19.karnataka.gov.</a> in In this app you can see
	the spots visited by Positive Patients up to 14 days Prior to testing Positive. Also, it shows the nearest First
	Respondent Hospitals and Helpline numbers.
03	During the COVID-19 lockdown period, for assisting public on fever, cold, cough & respiratory Problems
	a unique helpline Number 14410 called "Apthamitra" has been started by Government of Karnataka. 210 lines
	have been reserved for receiving calls of COVID-19.
04	To know the Result of the Covid test using SRF ID, please followthe link-
	https://www.covidwar.karnataka.gov.in/service1

Appeal to Public: Any individual who has been in personal contact with COVID-19 infected person must remain in Home Isolation irrespective of having any symptoms or not. Also, should self-notify if symptomatic to nearest Government Hospital or free call "Aptamitra" Helpline 14410. Follow COVID appropriate behavior such as maintain personal hygiene, wear mask covering both nose and mouth, use tissue paper/handkerchief while coughing or sneezing, frequently wash hands with soap and water or use hand sanitizer, maintain social distance and avoid attending mass social gatherings etc.,

All the Guidelines and Advisories are available at State Health and Family Welfare Department Website:

https://karunadu.karnataka.gov.in/hfw/kannada/Pages/covid-19.aspx

Govt. of Karnataka Official COVID-19 Information Website:

http://covid19.karnataka.gov.in

Date: 21-02-2023

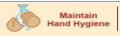
## **COVID-19 Vaccination Program Information:**

#### District wise COVID-19 vaccination coverage Cumulative till 21.02.2023, 3:30 PM (Source: District wise coverage in CoWIN Portal) Achievement of 12-14 Achievement of 15-17 Achievement of 18-44 Achievement Front Line Worker **Total Achievement** District Achievement of 45+ years of 60+ years Total Doses 2nd Dose 1st Dose 2nd Dose 2nd Dose RRMP Belagavi Mysore Bellary Tumkur Kalaburg Vijavapura Dakshina Kannada Dharwad Hassar Bagalkot Mandya Raichur Bangalore Urban Chitradurga Shimoga Bidar Davanagere Kolar Haveri Koppal Uttar Kannada Uduni Chikkaballapur Yaddir Bangalore Rural Ramanagara Chikamagalur Gadag Chamarajanaga Kodagu 2325126 2150621



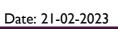








	Districtwise Abstract of COVID-19								
SI. No	District Name	Today's Positives	Total Positives	Today's Discharges	Total Discharges	Total Active Cases	Today's Reported Covid Deaths	Total Covid Deaths	Death due to Non-Covid reasons
1	Bagalakote	0	41209	0	40840	0	0	369	0
2	Ballari	0	117403	0	115608	6	0	1787	2
3	Belagavi	0	101831	0	100823	0	0	1006	2
4	Bengaluru Rural	0	80389	0	79476	1	0	912	0
5	Bengaluru urban	21	1877845	16	1860760	94	0	16990	1
6	Bidar	0	30057	0	29633	0	0	420	4
7	Chamarajanagara	0	44381	0	43842	0	0	528	11
8	Chikkaballapura	0	56192	0	55718	11	0	462	1
9	Chikkamagaluru	0	58084	0	57677	0	0	407	0
10	Chitradurga	0	46606	4	46363	1	0	242	0
11	Dakshina Kannada	0	137199	0	135335	2	0	1852	10
12	Davanagere	0	58183	0	57555	0	0	628	0
13	Dharwada	1	86399	0	84981	2	0	1409	7
14	Gadag	0	30698	0	30359	0	0	339	0
15	Hassana	0	145844	0	144528	5	0	1309	2
16	Haveri	0	27230	0	26554	1	0	675	0
17	Kalaburagi	1	77655	0	76762	2	0	891	0
18	Kodagu	0	50883	0	50521	7	0	354	1
19	Kolara	1	64246	2	63571	8	0	667	0
20	Koppala	0	41591	0	41046	0	0	545	0
21	Mandya	0	102464	0	101751	1	0	712	0
22	Mysuru	1	234028	1	231440	15	0	2573	0
23	Raichuru	0	46333	0	45964	0	0	369	0
24	Ramanagara	1	31329	0	30979	1	0	349	0
25	Shivamogga	1	84703	2	83545	12	0	1145	1
26	Tumakuru	0	160878	0	159655	0	0	1223	0
27	Udupi	1	96459	0	95908	1	0	550	0
28	Uttara Kannada	0	72058	1	71237	2	0	819	0
29	Vijayapura	0	41233	0	40711	0	0	522	0
30	Yadagiri	0	30025	0	29814	0	0	211	0
31	Others*	0	36	0	33	0	0	3	0
	Total	28	4073471	26	4032989	172	0	40268	42













# Annexure – I

	Today's Discharges					
Sl.No	District Name	Total	Patient Number*			
1	Bagalakote	0	0			
2	Ballari	0	0			
3	Belagavi	0	0			
4	Bengaluru Rural	0	0			
5	Bengaluru Urban	16	4129721 4129711 4129715 4129722 4129724 4129725 4129727 4129730 4129731 4129732 4129733 4129739 4129741 4129743 4129745 4129749			
6	Bidar	0	0			
7	Chamarajanagara	0	0			
8	Chikkaballapura	0	0			
9	Chikkamagaluru	0	0			
10	Chitradurga	4	4129695 4129696 4129698 4129699			
11	DakshinaKannada	0	0			
12	Davanagere	0	0			
13	Dharwada	0	0			
14	Gadag	0	0			
15	Hassana	0	0			
16	Haveri	0	0			
17	Kalaburagi	0	0			
18	Kodagu	0	0			
19	Kolara	2	4129757 4129760			
20	Koppala	0	0			
21	Mandya	0	0			
22	Mysuru	1	4129679			
23	Raichuru	0	0			
24	Ramanagara	0	0			
25	Shivamogga	2	4129704 4129735			
26	Tumakuru	0	0			
27	Udupi	0	0			
28	Uttara Kannada	1	4129810			
29	Vijayapura	0	0			
30	Yadagiri	0	0			
	Total 26					

<sup>\*</sup> Patient numbers are State P Code

## Annexure - 2

Date: 21-02-2023

No COVID-19 Death reported today.



